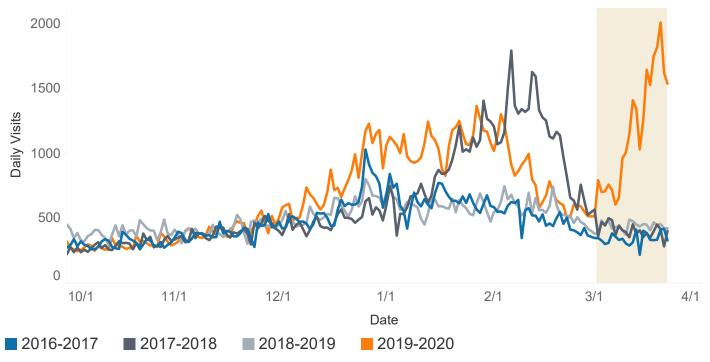
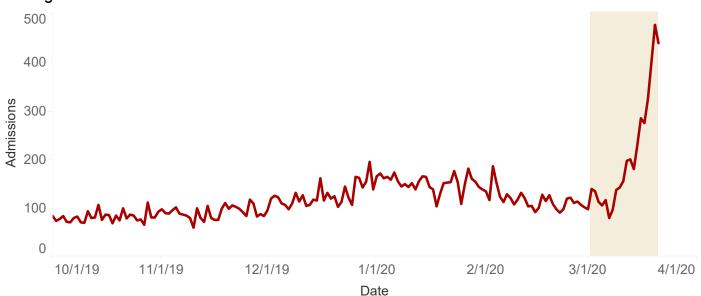
NYC Emergency Department Surveillance Data

Daily Influenza-like Illness + Pneumonia Visits to NYC Emergency Departments: 2019-2020 Compared to Three Prior Years

Through 3/22/20

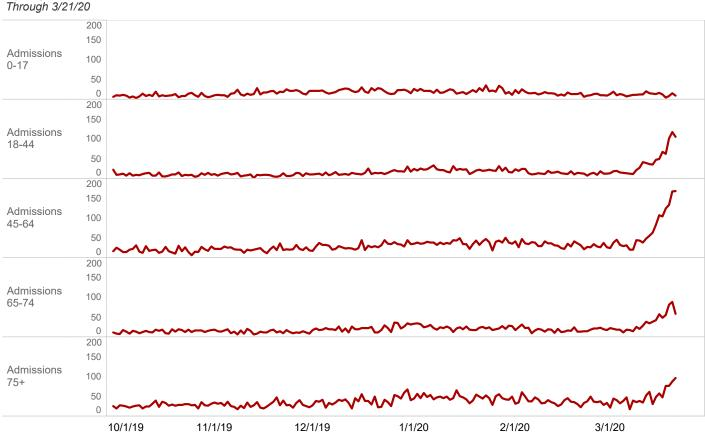


Number of Hospital Admissions with Influenza-like Illness + Pneumonia Syndrome *Through 3/21/20*



NYC Emergency Department Surveillance Data

Daily Influenza-like Illness (ILI) + Pneumonia Admissions to NYC Emergency Departments by Age Group: 2019-2020 Through 3/21/20



Date