IDENTITY THEFT

In 2014, the Federal Trade Commission's Identity Theft Clearinghouse received **332,646** complaints, making ID Theft the number one reported crime for the 15th year in a row. New York State ranked 17th in the nation for ID Theft complaints with **15,959** complaints—**81** for every **100,000** residents. New York City residents accounted for **55%** of all complaints in the state **(8,704)**.



IDENTITY THEFT INNYC Complaints By Borough

8,704 TOTAL



BROOKLYN

MANHATTAN

1,925

22%

QUEENS 1.971

LK.

THE BRONX

1,767

20%



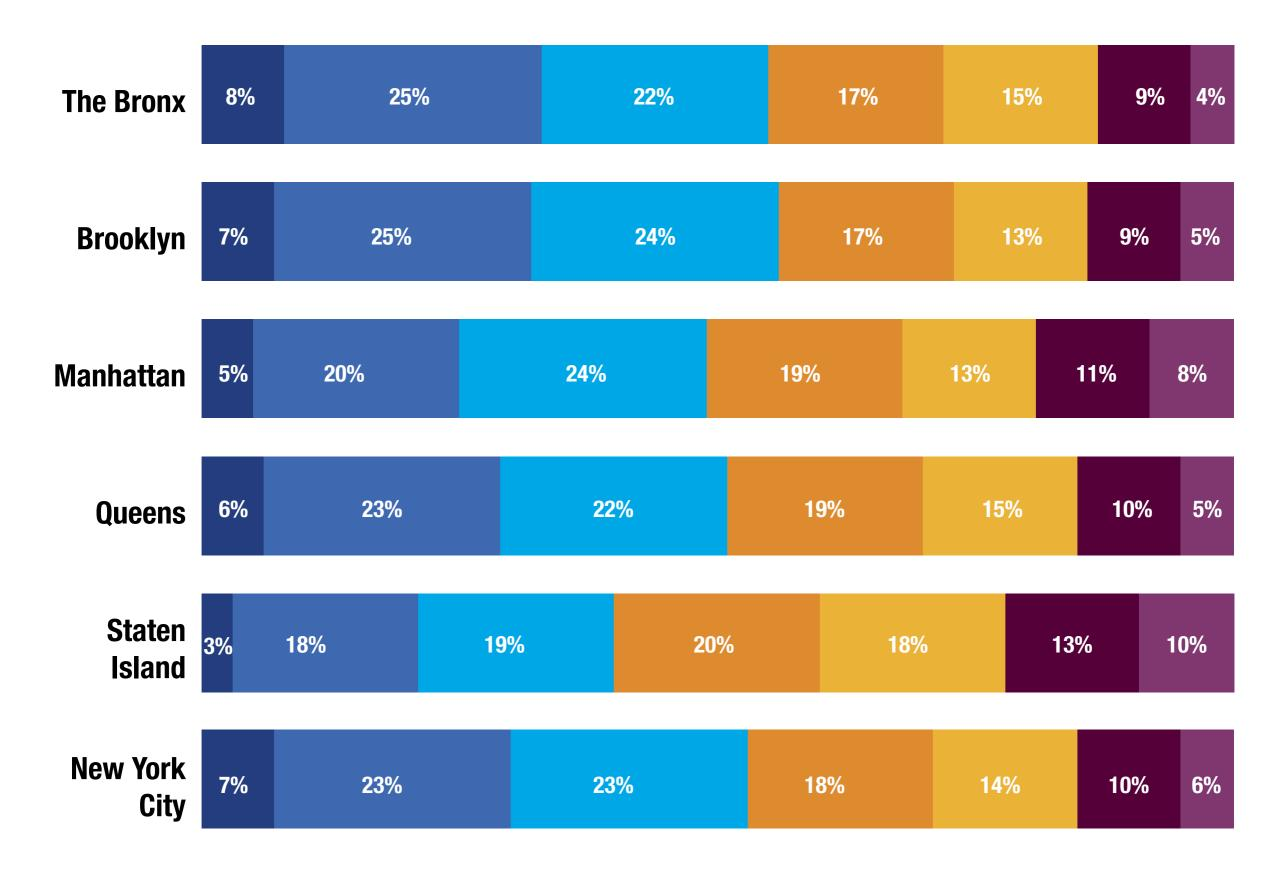


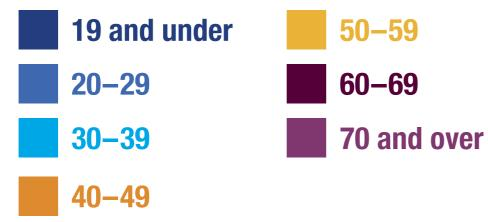


Source: Analysis and design by the New York City Department of Consumer Affairs based on data from FTC Identity Theft Clearinghouse.

AGE OF COMPLAINANTS

Nearly half, **46%**, were between the ages of **20–39**. Fewer than **15%** were under the age of **19** and over the age of **70**.

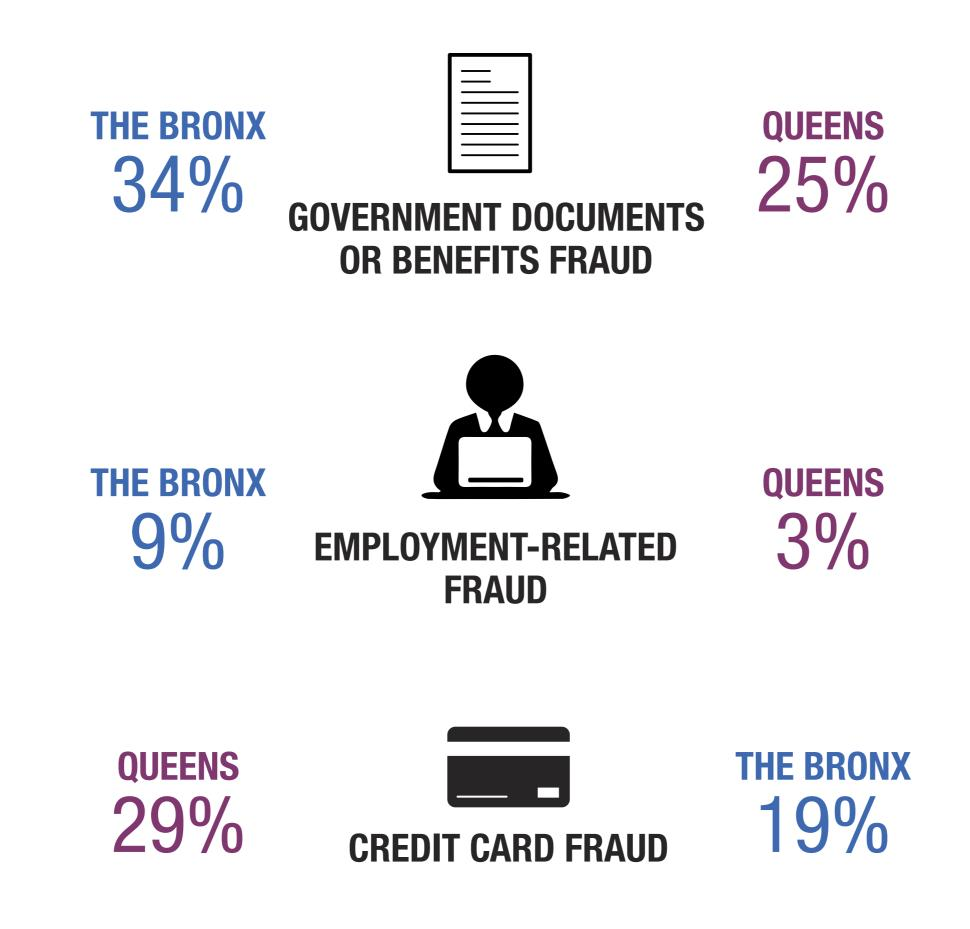




Source: Analysis and design by the New York City Department of Consumer Affairs based on data from FTC Identity Theft Clearinghouse.

BOROUGH DIFFERENCES


Residents of certain boroughs were more likely than residents of others to report certain types of fraud.





Source: Analysis and design by the New York City Department of Consumer Affairs based on data from FTC Identity Theft Clearinghouse.

HOW WERE IDS STOLEN IN NYC USED? TYPES OF FRAUD









EMPLOYMENT-RELATED FRAUD

(Note: Consumers can select more than one category in their complaints.) Source: Analysis and design by the New York City Department of Consumer Affairs based on data from FTC Identity Theft Clearinghouse.

The Department of Consumer Affairs (DCA) gratefully acknowledges the Federal Trade Commission (FTC)

for sharing never-before-released data about identity theft in New York City.

