R9X Districts – basic modifications

Narrow street

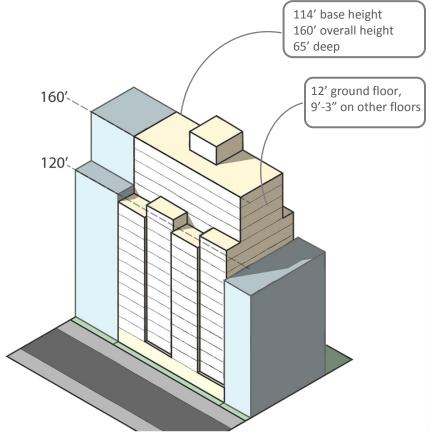
Existing envelope can accommodate permitted FAR, but only with limited articulation and sub-optimal floor to floor heights.

Permitted FAR: **9.0**Achieved FAR: **9.0**

With allowance for an additional 15', the proposed envelope can accommodate the permitted FAR and has room for articulation, and best practice floor to floor heights and building depths.

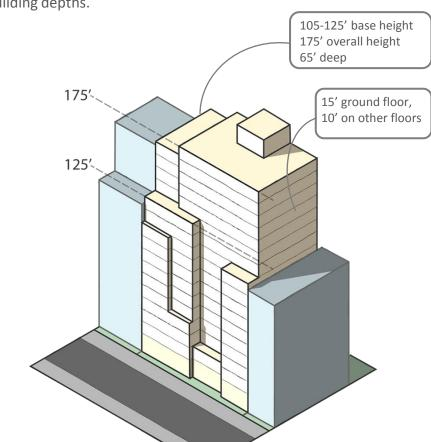
Permitted FAR: 9.0

Achieved FAR: 9.0



Existing R9X envelope on narrow street, interior lot

Existing



Proposed R9X envelope on narrow street, interior lot

Proposed

R9X Districts – basic modifications

Wide street

Existing envelope can accommodate permitted FAR, but only with limited articulation and sub-optimal floor to floor heights.

Permitted FAR: **9.0**Achieved FAR: **9.0**

110'-120' base height 167' overall height 65' deep

15' ground floor, 9'-6" on other floors 170′ 120'

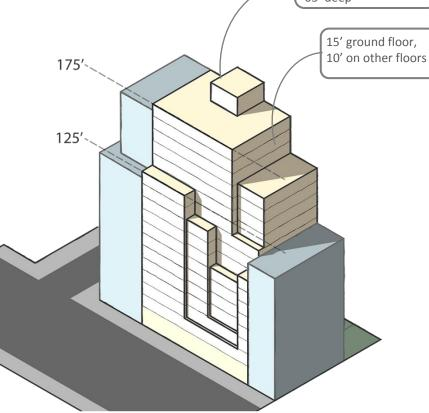
Existing R9X envelope on wide street, interior lot

Existing

With allowance for an additional 5', the proposed envelope can accommodate the permitted FAR and has room for articulation, and best practice floor to floor heights and building depths.

Permitted FAR: 9.0 Achieved FAR: 9.0

105-125' base height 175' overall height 65' deep



Proposed R9X envelope on wide street, interior lot

Proposed