R9X Districts – IH and Senior Housing

Wide street

Existing envelope can accommodate permitted FAR, but only with minimal façade articulation and sub-optimal floor to floor heights and building depth.

Permitted FAR: 9.7 Achieved FAR: 9.7

114' base height 169' overall height 70' deep

12' ground floor, 9' -3" on other floors 170′-120'

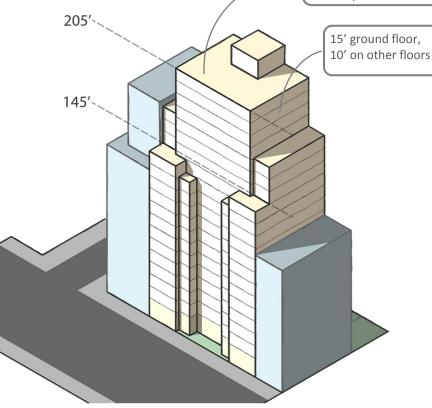
Existing R9X envelope on wide street, interior lot

Existing

With allowance for an additional 3 stories (30') over basic modifications, the proposed envelope can accommodate the permitted FAR and has room for articulation, and best practice floor to floor heights and building depths.

Permitted FAR: 9.7 Achieved FAR: 9.7

125-135' base height 205' overall height 65' deep



Proposed R9X envelope on wide street, interior lot

Proposed

R9X Districts – IH and Senior Housing

Narrow street

Existing envelope can accommodate permitted FAR, but only with minimal façade articulation and sub-optimal floor to floor heights and building depth.

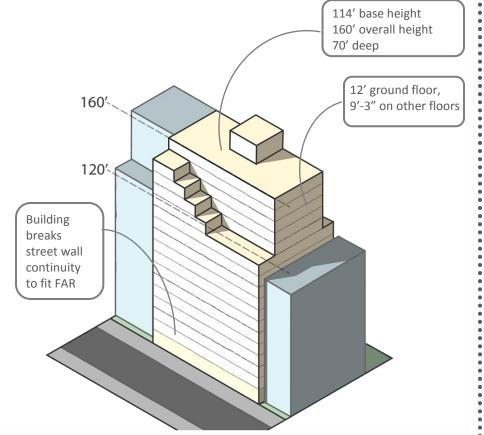
Permitted FAR: 9.7 Achieved FAR: 9.7

(30') over basic modifications, the proposed envelope can accommodate the permitted FAR and has room for articulation, and best practice floor to floor heights and building depths.

With allowance for an additional 3 stories

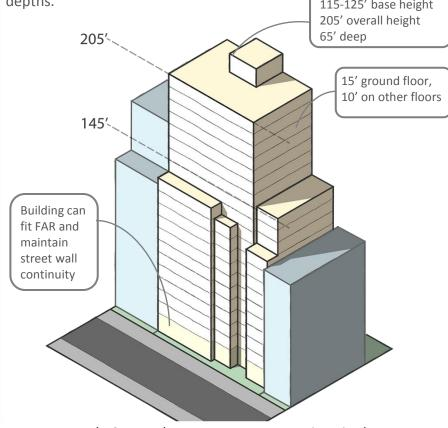
Permitted FAR: 9.7 Achieved FAR: 9.7

115-125' base height 205' overall height 65' deep



Existing R9X envelope on narrow street, interior lot

Existing



Proposed R9X envelope on narrow street, interior lot

Proposed