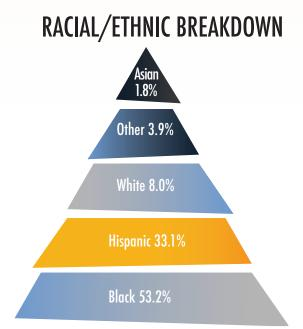


NYC Department of Correction at a Glance

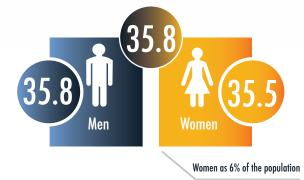
Information for entire FY 2018



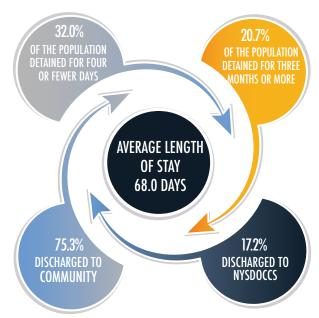
Average Daily Population 8,896 Average Number of Inmates Transported to Court Daily 777 Average Daily Visitors to Rikers Island 935 Total admissions 49,455 Total discharges 50,514



AVERAGE AGE OF AN INMATE ADMITTED TO DOC

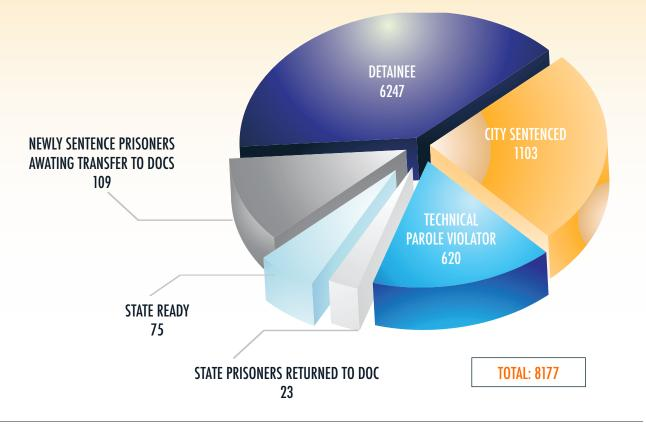


AVERAGE LENGTH OF STAY

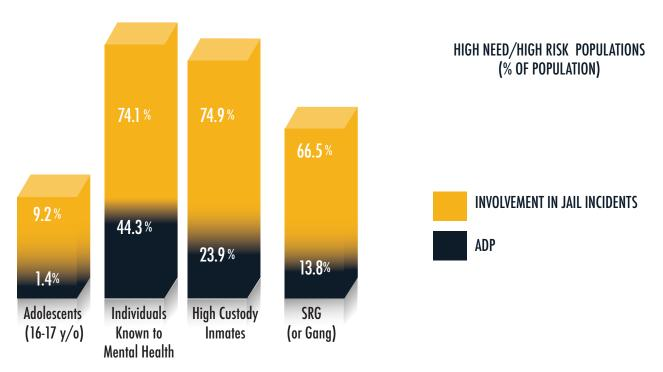




NEWLY SENTENCED PRISONERS AWAITING TRANSFER TO NYSDOCCS



SPECIAL INMATE POPULATION



NYC Department of Correction at a Glance Information for entire FY 2018

ADP BY TOP ARREST CHARGE BASED ON ALL 12 MONTHS FY18 CROSS-SECTIONS

CHARGE CATEGORY	ADP
ROBBERY	1,056
MURDER/ATT MURDER/MANSLTER	976
WARR/HOLDS	881
OTHER FELONIES	798
ASSAULT	732
BURGLARY	713
DRUG FEL SALE	628
DRUG FEL POSSESS	627
WEAPONS	566
OTHER MISD	429
GRAND LARCENY	339
MISD LARCENY	232
MISD ASSAULT	221
OTHER SEXUAL OFFENSES	210
DRUG MISD	148
VEHICULAR	131
RAPE/ATT RAPE	113
MISD WEAPONS	84
MISSING	41
OTHER	33
VIOLATIONS	8
LOITER/PROSTITU	8