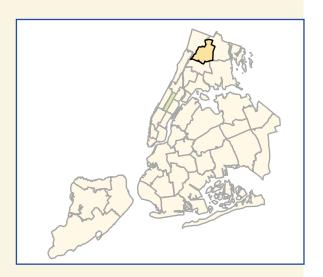
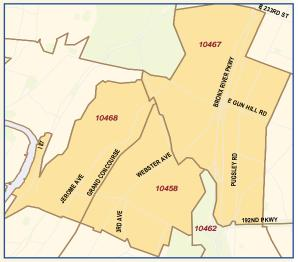
Community Health Profiles

New York City Department of Health and Mental Hygiene









The Health of Fordham and Bronx Park

Bronx

(Including Bedford Park, Belmont, Kingsbridge Heights, Norwood, and University Heights)

Message From the Commissioner

This community health profile highlights important health issues facing the residents of Fordham and Bronx Park, with a special focus on preventable causes of illness and death. Preventing illness requires people making healthy life choices, neighborhood resources that promote healthy living, and high-quality, accessible medical care.

New York City is the most diverse city in the U.S. This is reflected in the unique character of each neighborhood. Strategies to improve New Yorkers' health should take local concerns into account and be based on an understanding of how decisions at the city level affect local residents. The burden of illness and death does not fall equally across New York City's neighborhoods. One of the primary goals of the Department of Health and Mental Hygiene is to reduce and eliminate these disparities by improving health in communities with the greatest need.

Improving the health of *all* New Yorkers requires the involvement and cooperation of individual residents, community-based organizations, and the public health community. We hope that this health profile will support this effort in Fordham and Bronx Park and across New York City.

Thomas R. Frieden, MD, MPH Commissioner

Snapshots Number of people living in Fordham and Bronx From the Park in 2000: 250,491 Census Fordham/ New York People in Fordham **Bronx Park** City and Bronx Park Age are younger than Children (0-17 years) 31% 24% the New York City Adults (18-64 years) 61% 64% average Adults (65 years and above) 8% 12% Other races 1% 2 or more races 3% Other race <1% 2 or more races 3% Compared to New Asian 5% African-African-York City as a whole, Asian 10% American American White 12% -25% more people in **Race/Ethnicity** 25% Fordham and Bronx White Park are of Hispanic 35% lispar Fordham/ race/ethnicity **Bronx Park** New York City More than 1 in 3 residents of Fordham and Bronx Park Fordham/Bronx Park 35% foreign-born was born outside the U.S. **Country of Origin New York City** 36% foreign-born (Top 3 countries of origin: Dominican Republic, Jamaica, Mexico)

Report Card on Health

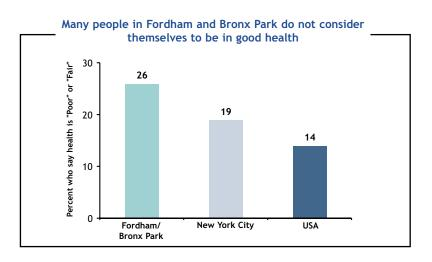
This summary shows how the health of residents of Fordham and Bronx Park compares to 41 other neighborhoods in New York City. In general, people living in Fordham and Bronx Park have a heavy burden of illness and mortality. The challenge of improving these indicators does not fall only on neighborhood residents themselves but is a shared responsibility between all sectors of society.

Fordham and Bronx Park compared to 41 other NYC neighborhoods

	Below Average (bottom 10)	Average (middle 22)	Above Average (top 10)
General health	\checkmark		
Maternal and child health		1	
Infectious diseases (including pneumonia, influenza, HIV/AI	DS)		
Chronic diseases (including heart disease, diabetes, lung diseases)		1	
Prevention in doctors' offices (including cancer screening and immunizations)		1	
Access to medical care	√		

Please see the technical notes on page 11 for details on how these measures were calculated.

How Residents Rate Their Own Health In a recent survey, adults in Fordham and Bronx Park and across New York City were asked to rate their own health. The options were "Excellent," "Very Good," "Good," "Fair," and "Poor." In Fordham and Bronx Park, 26% said their health is "Poor" or "Fair." How people rate their own health is a good indication of the overall health of a community.



Major Causes of Death and Hospital Admissions

Heart disease and cancer caused the most deaths in 2001 among Fordham and Bronx Park residents. The death rates for most causes were higher in Fordham and Bronx Park than in New York City as a whole, particularly for AIDS and homicide.

Leading Causes of Death in Fordham and Bronx Park, 2001

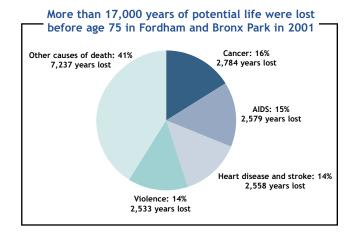
	Fordham and Bronx Park		New York City	Fordham/ Bronx Park compared to NYC as a whole	
	No. of deaths	Death rate (per 100,000 people)*	Death rate (per 100,000 people)*	Higher by	Lower by
All causes	1,589	837	736	15%	
Heart disease	612	330	304	10%	
Cancer	305	170	167	5%	
Pneumonia and influenza	91	48	32	50%	
AIDS	87	41	22	90%	
Diabetes	58	32	22	45%	
Chronic lung disease	49	27	21	25%	
Stroke	48	27	24	15%	
Homicide	37	14	7	90%	
Accidents and injuries	32	15	15		
Drug-related	29	13	10	35%	

Many deaths from heart disease, the biggest killer in New York City and nationwide, are caused by preventable or controllable factors, such as smoking, high blood pressure, high cholesterol, diabetes, and obesity.

*Age-adjusted

Premature death

People who die before age 75 can be thought of as dying prematurely. The difference between 75 years and the age of a person who dies before that is called the "years of potential life lost." Nearly two thirds of the years of potential life lost in Fordham and Bronx Park were due to 4 causes: cancer, AIDS, heart disease/stroke, and violence (including homicide and accidents).



How the overall death rate in Fordham and Bronx Park ranks among 42 New York City neighborhoods





Causes of hospitalization

Heart disease is the leading cause of adult hospitalization in Fordham and Bronx Park. The hospitalization data also reveal the burden of illness due to mental illness, alcohol abuse, and drug use, as well as injuries and asthma. Hospitalization rates in Fordham and Bronx Park are higher than in New York City as a whole, particularly for drug use, asthma, and HIV/AIDS.

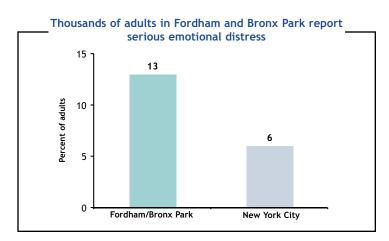
	Fordham/ Bronx Park		New York City	Fordham/Bronx Park compared to NYC as a whole	
	No. of admissions	Admission rate (per 100,000 people)*	Admission rate (per 100,000 people)*	Higher by	Lower by
All causes	28,919	18,082	14,140	30%	
Heart disease	2,555	1,900	1,744	10%	
Accidents and injuries	2,483	1,602	1,209	35%	
Drug-related	1,572	826	492	70%	
Mental Illness	1,443	810	671	20%	
Cancer	961	705	654	10%	
Pneumonia and influenza	895	643	433	50%	
Asthma	780	479	262	85%	
Alcohol-related	732	427	387	10%	
Diabetes	721	480	328	45%	
HIV/AIDS	609	349	167	2 times	

Leading Causes of Hospitalization in Adults in Fordham and Bronx Park, 2001

*Age-adjusted

Mental illness

Depression is a common and serious health problem that often goes undiagnosed but is treatable. Other treatable mental health problems, such as anxiety, affect many New Yorkers. The high number of hospitalizations for mental illness among Fordham and Bronx Park residents is one indication of the burden of mental illness there. In addition, in a recent telephone survey, 13% of adults in Fordham and Bronx Park – corresponding to about 22,000 people – reported experiencing serious emotional distress.



Reducing risky sexual behavior, getting tested for HIV, and ensuring high-quality treatment of all HIV-infected people are effective ways of preventing new HIV infections and AIDS.

HIV/AIDS

While the number of AIDS deaths has dropped dramatically across New York City over the past decade, HIV/AIDS remains a very serious public health problem. Hundreds of people are diagnosed with HIV each year in Fordham and Bronx Park, and thousands of people are living with HIV/AIDS.

HIV/AIDS in Fordham and Bronx Park, 2001Number of people newly diagnosed with HIV293Number of people living with HIV/AIDS2,674

The Health of Mothers and Children

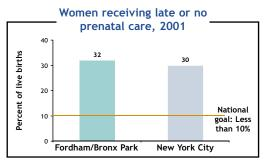
Healthy babies start with healthy mothers who get early, regular, and high-quality prenatal care. The health of mothers and children is an important measure of the overall health of a community. Ensuring that children get a healthy start and learn healthy behaviors has many long-term benefits.


Maternal and infant health

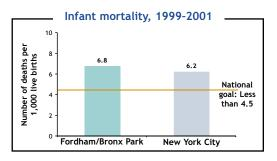
Three important measures of maternal and infant health are:

- Early prenatal care (care initiated in the first trimester)
- Low birthweight, which increases the risk for many health problems
- Infant mortality (deaths of babies under one year of age)

Fordham and Bronx Park are near the citywide average for all these indicators, but have not yet reached national goals.







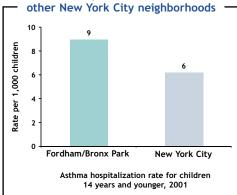
Asthma can be controlled. All children with asthma should have a written **"Asthma Action** Plan" to help them and their parents know which medicines to take and when to take them, how to avoid asthma triggers, and when to get medical care.

Children's health

Asthma

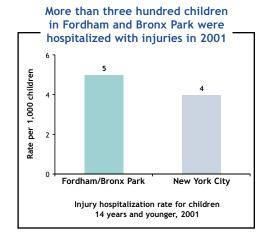
Asthma affects a large number of New York City's children and is a leading cause of missed school days and hospitalizations. The asthma hospitalization rate in Fordham and Bronx Park is higher than in New York City as a whole. There were 585 asthma hospitalizations among children in Fordham and Bronx Park in 2001.





Injuries


Injury is a preventable threat to children's health. In 2001, 333 children in Fordham and Bronx Park were hospitalized with injuries, including those from falls, burns, and motor-vehicle crashes.



All children in New York City must have a blood lead test at 1 and 2 years of age.

Lead poisoning

Lead can cause neurologic, learning, and behavioral problems, and lowered intelligence. While the number of lead-poisoned children in New York City has decreased over the past decade, the goal is to eliminate lead poisoning by preventing children's exposure to lead paint and other sources of lead. There were 223 children newly diagnosed with lead poisoning in Fordham and Bronx Park in 2001 (defined as blood levels over 10 µg/dL).



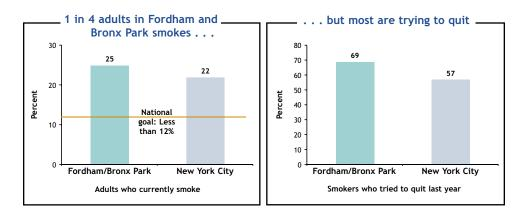
Targets for Prevention

Promoting healthy behaviors and reducing risks

Smoking

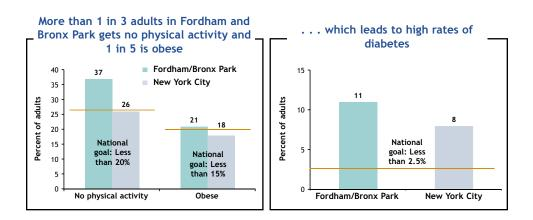
Smoking causes heart disease, stroke, emphysema, lung cancer, and many other illnesses. Currently, one quarter of adults in Fordham and Bronx Park smoke. Most, however, want to quit, and more than half tried last year. There are a number of highly effective strategies, including medication (such as the nicotine patch) and counseling, to help smokers quit.

Stopping smoking is the most important thing smokers can do to improve their health.



Exercise, obesity, and diabetes

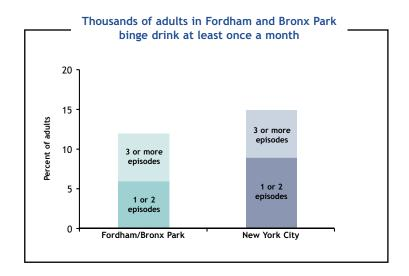
As New Yorkers exercise less and eat more, we are becoming more overweight. Being overweight puts people at risk for heart disease and many other health problems, especially diabetes. Diabetes is a chronic illness that can lead to heart attack, blindness, kidney failure, and amputations. Many New Yorkers are not getting enough exercise and are obese.* Even modest increases in exercise and reductions in weight can reduce the risk of diabetes by more than half.



* The Centers for Disease Control and Prevention recommends that adults get either moderate exercise for at least 30 minutes, 5 or more times per week, or vigorous exercise for at least 20 minutes, 3 or more times per week. Obesity is defined by someone's "weight for height" – otherwise known as the "body mass index" or BMI – being over 30. "Overweight" is defined by a BMI over 25. Everyone should aim for a BMI less than 25. For example, a 5'10" man who weighs less than 175 lbs and a 5'4" woman who weighs less than 145 lbs have BMIs less than 25. To calculate BMI, visit www.cdc.gov/nccdphp/dnpa/bmi/bmi-adult.htm.


Alcohol

Heavy drinking is responsible for many preventable illnesses, injuries, and deaths, including those caused by motor-vehicle crashes and other accidents, liver disease, and cancer. One pattern of alcohol misuse that can lead to violence and health problems is "binge" drinking (consuming 5 or more drinks on one occasion).



Risk behaviors for HIV

Many adults in Fordham and Bronx Park report at least one of the following behaviors that put them at risk for HIV: using injection drugs, having unprotected anal intercourse, exchanging sex or drugs for money, or having a sexually transmitted disease.



Medical Care

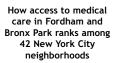
Opportunities for prevention

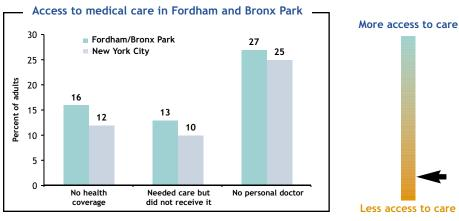
The medical community — doctors, nurses, counselors, and others — can help prevent illness. Screening and treatment for high blood pressure, high cholesterol, and cancer can prolong life. Flu and pneumonia vaccinations prevent many hospitalizations and deaths. Counseling to quit smoking or control drinking is highly effective and helps people who want to improve their health.

Access to care

Preventing and treating illness depends on people's ability to access high-quality medical care. This means having health insurance and a "medical home" -a personal doctor or nurse practitioner. Many Fordham and Bronx Park residents have

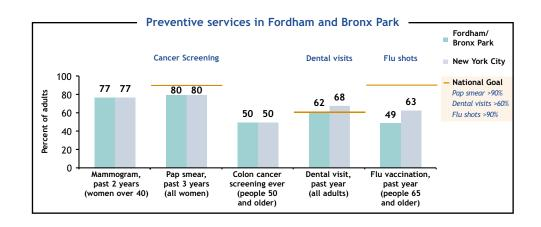
poor access to medical care: about 27,000 people report no current health care coverage; 22,000 people did not get needed medical care in the past year; and 46,000 people do not have a personal doctor.





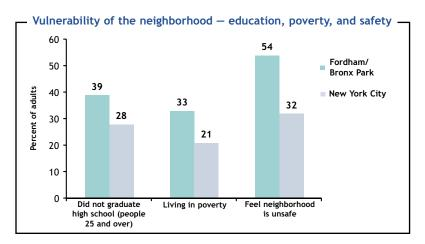
Cancer screening and other preventive services

Cancer screening and other clinical services can prevent or reduce the severity of many illnesses. This graph shows how rates in Fordham and Bronx Park compare to New York City as a whole and to some national goals.



Vulnerable Populations

People's ability to increase healthy behaviors and improve their health is influenced by the conditions in which they live. A healthy environment that includes adequate housing, neighborhood resources such as supermarkets and parks, community services such as daycare, and safety, is essential in preventing disease and promoting health. The graph below gives an indication of the vulnerability of many Fordham and Bronx Park residents, reflected in high rates of not graduating from high school, living in poverty, and feeling unsafe in their neighborhood.



Technical notes

Data sources

Mortality, years of potential life lost, infant mortality, low birthweight, late prenatal care: NYCDOHMH/Office of Vital Statistics; Self-reported health status, depression/anxiety symptoms, smoking, exercise, obesity, diabetes, alcohol, drugs/risky sexual practices, access to medical care, clinical preventive services, neighborhood safety: NYCDOHMH/Division of Epidemiology/NYC Community Health Survey 2002; Lead poisoning: NYCDOHMH Lead Poisoning Prevention Program; Hospitalizations: New York State Department of Health/Statewide Planning and Research Cooperative System; Population (total, race/ethnicity, foreign-born, percent in poverty, education): New York City Department of City Planning/Census 2000 data; National goals: US Department of Health and Human Services/Healthy People 2010; National self-reported health status: Behavioral Risk Factor Surveillance System 2001, Centers for Disease Control and Prevention.

How the report card was calculated

Ranks in each category were computed by combining several standardized (z-scores) measures within the following categories: *General health*: Self-reported health status and all-cause mortality rate; *Maternal and child health*: All "Health of Mothers and Children" indices; *Infectious disease*: People living with HIV, pneumonia and influenza mortality, tuberculosis incidence, and gonorrhea incidence; *Chronic diseases*: Mortality and hospital admissions for heart disease, cancer, diabetes, and lung disease; *Prevention in doctors' offices*: All listed indices; *Access to medical care*: All listed indices.

All rates are age-standardized to the NCHS Year 2000 standard. Mortality rates do not include residents of NYC who died outside the city. Infant mortality rates are 3-year averages, 1999-2001. Death rates are rounded to the nearest whole number; however, percentage differences between neighborhood and NYC rates are calculated based on more precise values.

Geographic definitions of neighborhoods are based on zip code aggregations (from the United Hospital Fund, New York, NY).

For more information on data collection and analysis, including detailed tables, please visit www.nyc.gov/health. Cover Photograph: Bronx Botanical Garden. Copyright Jeff Greenfield/NYC & Company, Inc.

Community Health Profile for Fordham and Bronx Park

Reports on 41 other New York City neighborhoods are available from the New York City Department of Health and Mental Hygiene

by visiting: nyc.gov/health

by e-mailing: profiles@health.nyc.gov

or by writing to: Community Health Profiles New York City Department of Health and Mental Hygiene Division of Epidemiology 125 Worth Street, Room 315, CN-6 New York, NY 10013

For more information about the health issues covered in this report, please call 311.

Inside

Community-specific information on . . .

Overall health and census data	2
Leading causes of death and hospitalization	4
The health of mothers and children	6
Behaviors affecting health: smoking, exercise, alcohol use, and others	8
Opportunities for disease prevention in clinical settings: cancer screening, dental care, vaccinations	10
Social and demographic issues affecting health	11



NYC Community Health Profiles

New York City Department of Health and Mental Hygiene

Division of Epidemiology, Bureau of Epidemiology Services, 125 Worth Street, CN-6, New York, NY 10013

Michael R. Bloomberg Mayor

Thomas R. Frieden, MD, MPH Commissioner of Health and Mental Hygiene

Copyright©2003 The Department of Health and Mental Hygiene NYC Community Health Profiles feature information about 42 neighborhoods in New York City.

To contact NYC Community Health Profiles, e-mail profiles@health.nyc.gov.

Suggested citation: Karpati A, Lu X, Mostashari F, Thorpe L, Frieden TR. The Health of Fordham and Bronx Park. NYC Community Health Profiles 2003;1(39):1–12.