Results from NYC Feedback Citywide Customer Survey

Brooklyn Community Board #14

Background: Brooklyn Community Board #14

Population and Households

- Total Population: 163,099
- Total Households: 56.819

Median Annual Household Income

• \$40,120

(2006 Inflation-Adjusted Dollars)

<u>Gender</u>

- Male: 47%
- Female: 53%

<u>Age</u>

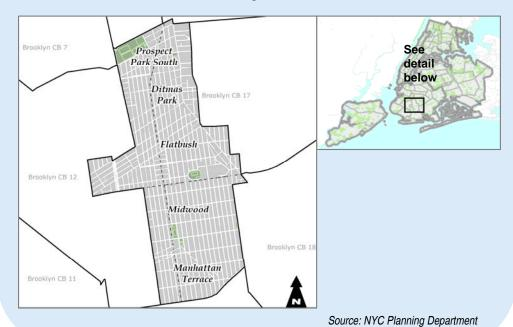
- <18 years old: 27%
- 18-54 years old: 51%
- 55+ years old: 22%

Race/Ethnicity

- Non-Hispanic White: 41%
- Non-Hispanic Black: 38%
- Non-Hispanic Asian: 8%
- Hispanic: 11%
- Other: 2%

Source: U.S. Census Bureau - 2006 American Community Survey, Population Division - New York City Department of City Planning

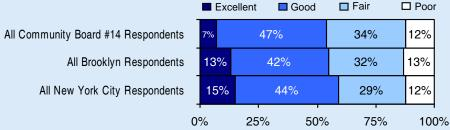
The Neighborhoods of Brooklyn Community Board #14



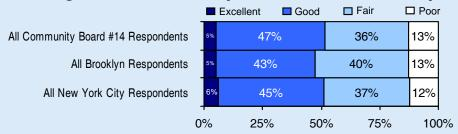
Survey Responses: Brooklyn Community Board #14

- 337 Responses
- 15.0% Response Rate
- ±5.3% Margin of Error (95% Confidence Interval)

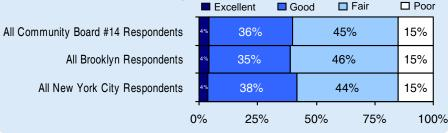
Ratings of Neighborhood as a Place to Live



Ratings of Overall Quality of Life in New York City



Ratings of Overall Quality of New York City Government Services



Index Ratings: Brooklyn Community Board #14 Compared to Ratings Given by All Respondents

All Community Board #14 Respondents

All New York City Respondents

| | Excellent | Good | Fair | Poor | Index Score | |
|--|-----------|------|------|------|----------------|--|
| Social Support Services Index | 5% | 20% | 32% | 43% | 57 | |
| | 4% | 19% | 35% | 42% | 58 | |
| | | | | | | |
| Public Education Index | 6% | 31% | 40% | 23% | 77 | |
| | 6% | 30% | 39% | 25% | 75 | |
| | | | | | | |
| Cleaning and Maintenance Index | 11% | 37% | 34% | 19% | 81 | |
| | 13% | 41% | 29% | 17% | 83 | |
| | | | | | | |
| Streets and Sidewalks Index | 6% | 34% | 36% | 24% | 76 | |
| | 9% | 36% | 34% | 21% | 79 | |
| | | | | | | |
| Mass Transit Services Index | 12% | 45% | 33% | 9% | 91 | |
| | 10% | 42% | 34% | 14% | 86 | |
| | | | | | | |
| Neighborhood Public Safety Index | 18% | 43% | 28% | 11% | 89 | |
| | 18% | 45% | 26% | 12% | 89 | |

Most Important Issues Facing New York City: Brooklyn Community Board #14

Survey respondents were asked to name what they thought were the three most important issues facing New York City. The three responses most commonly given by Brooklyn Community Board #14 respondents are listed below.

- 1. Housing
- 2. Education
- 3. Crime

Ratings of Neighborhood Services: Brooklyn Community Board #14

Survey respondents rated 24 services in their neighborhood. The highest and lowest rated services are displayed below.

| | Highest Rated | | Lowest Rated |
|----|----------------------------|----|-------------------------------------|
| 1. | Fire protection services | 1. | Control of street noise |
| 2. | Emergency medical services | 2. | Availability of cultural activities |
| 3. | Subway services | 3. | Rat control |
| 4. | Recycling services | 4. | Maintenance of streets |
| 5. | Public libraries | | and roads |
| | | 5. | Graffiti control |